صنعت قطعه سازي ايـــران

IRAN AUTOMOTIVE-PARTS INDUSTRY

گزارش ویژه انجمن قطعه سازان برای همایش بین المللی صنعت خودرو ایران

IAPMA Presentation for 4th IAIIC

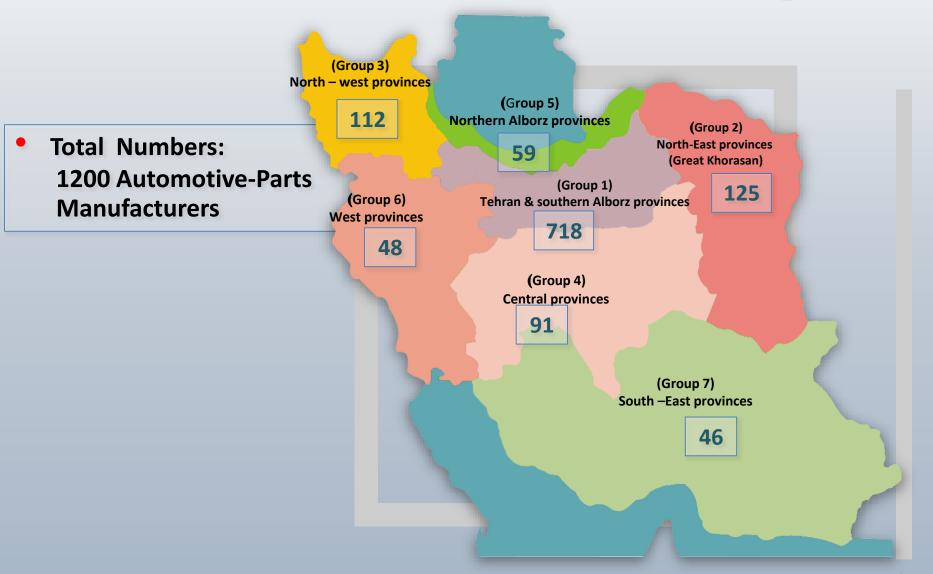


انجمن سازندگان قطعات و مجموعه های خودرویایان

IAPMA

۲۴ و ۲۵ بهمن ماه ۱۳۹۵ 12-13 Feb. 2017 Development and expansion of Auto Parts Manufacturers throughout IRAN. Grouping by numbers of manufacturers in each Area.







No. of Companies : 1200

No. of Employees (Tier 1 + Tier 2) : 550.000

Total Fixed (Assets) : around 4 Billion USD

Total Liquidity : around 5 Billion USD

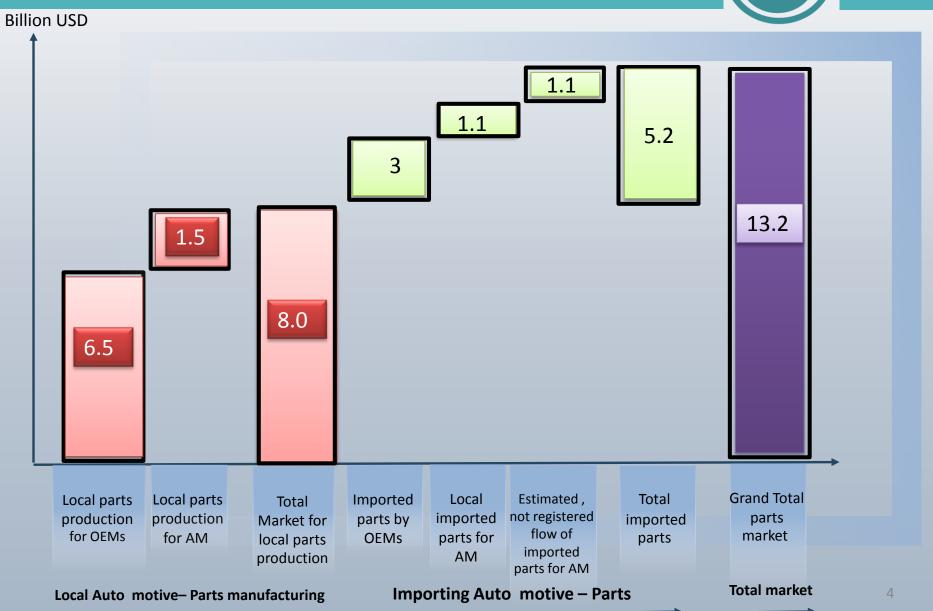
Annual sales value : 8.0 Billion USD

6.5 Billion USD for OEMs

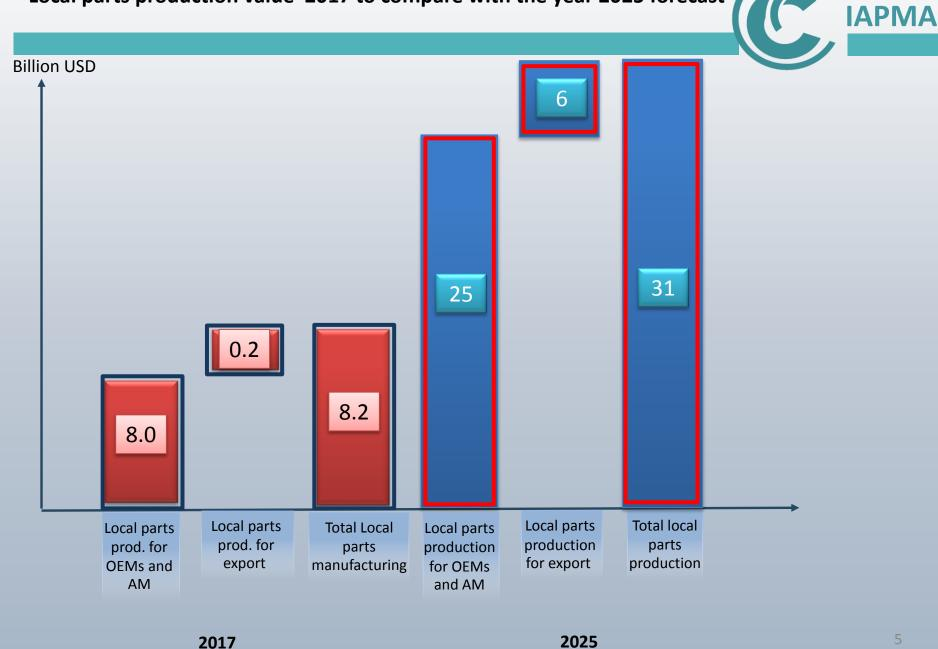
1.5 billion USD for after market

Export value : 180 million USD





Local parts production value 2017 to compare with the year 2025 forecast



Numbers of Automotive Supply Chain Companies which achieved ISO standard





Automotive Industry Goals and Vision for the year 2025 (Iranian year 1404)



2015

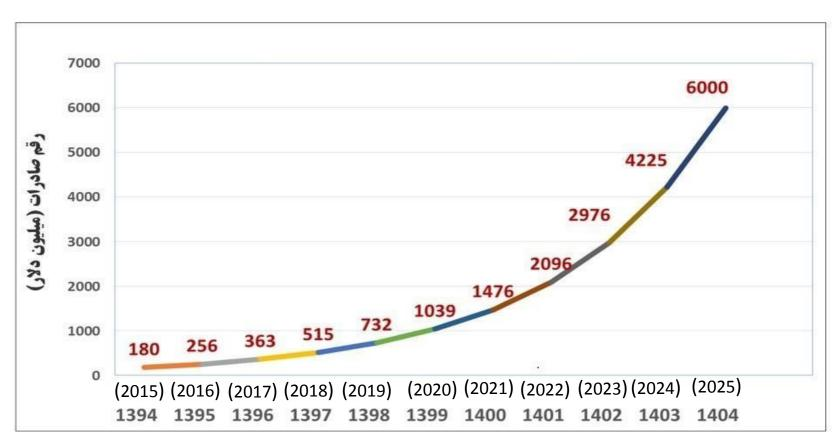
- Automotive Industry production to GDP ratio : %4
- Automotive industry added value (Total Industries ratio): %19
- Manufacturing 3 million passenger cars.
- 2 million passenger cars for local market.
- 1 million passenger cars for Export.
- Local contents at least %50 for local brands.
- Manufacturing of 120,000 units commercial vehicles.
- 90.000 commercial vehicles for Domestic Market. 2025
- 30.000 commercial vehicles for Export.

Production value of Automotive parts for Domestic Market: 25 Billion USD Production value of Automotive parts for Export: Minimum 6 Billion USD

Automotive Parts export planning vision for the year 2025 (Iranian year1404)



(Million USD)





Year Type of co-operation	1384 (2005)	1388 (2009)	1392 (2013)	1395 (2016)
License	69	124	168	176
Joint Venture	41	30	73	90
Technical Assistance	6	42	53	70
Technology Transfer	0	0	34	38
Exclusive Agency	0	0	10	25
Total	116	196	338	399

International partners of IRAN Automotive- Parts Industry





Brands of cars localized (60 to 100 percent) in IRAN









IAPMA















Facts and Figures in Brief



- Removal of sanctions
- 2017 Vs 2025, Four times production increase.
- Government plans to achieve goals 0f 2025.
- Availability of trained human resources, oil, mines, and infra structures developments.
- Bilateral, mutual co-operations, potential investments, are quite promising.

Thanks for your kind attention and sharing your valuable time

